Flambe by Concassé



FOUR AND SIX BURNER GRILL

STAINLESS STEEL GRILL

ID

DESCRIPTION

EESF4X24 STAINLESS STEEL GRILL 4 BURNERS 24" 120,000 BTUS
EESF6X36 STAINLESS STEEL GRILL 6 BURNERS 36" 180,000 BTUS

Construction

-Stainless steel

-Interior and exterior

• Grill

-Cast Iron

-Reinforced

-Removable

Net weight: 121.25 Lb

Gross weight: 165.34Lb

Burners

-High capacity open

-30,000 BTU/hr.

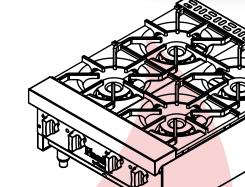
Measures:

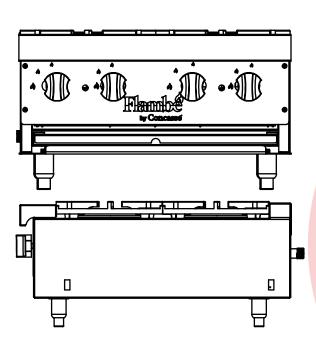
Grill 4 burners

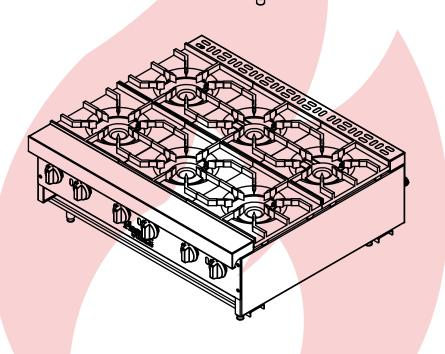
24" x 31" x 14.5"

Grill 6 burners

36" x 31" x 14.5"







TWO, THREE AND FOUR BURNER GRIDDLE

STAINLESS STEEL GRIDDLE

DESCRIPTION

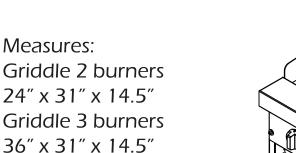
EPAF2X24 STAINLESS STEEL GRIDDLE 2 BURNERS 24" 46,000 BTUS EPAF3X36 STAINLESS STEEL GRIDDLE 3 BURNERS 36" 59,000 BTUS

- Construction
 - -Stainless steel
 - -Inside and outside
- Design
 - -Aesthetic
 - -Modular
- Burners
 - -High Capacity U Type
 - -23,000 BTU/hr.
 - -Removable

• Independent pilots

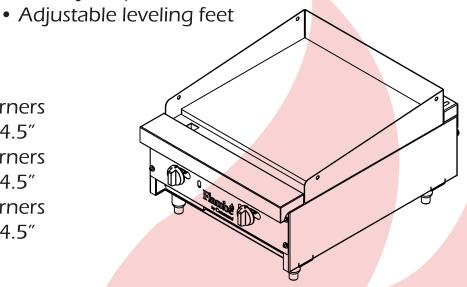
Water and fat collection tray

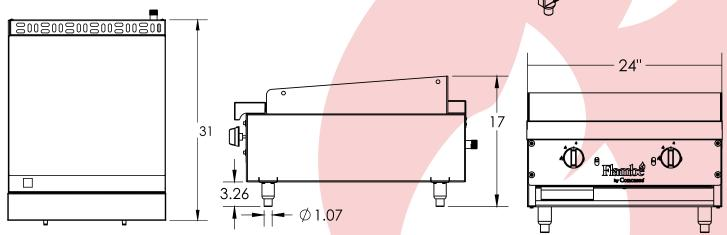
• Factory Gas/LP



Griddle 4 burners 48" x 31" x 14.5"

Measures:





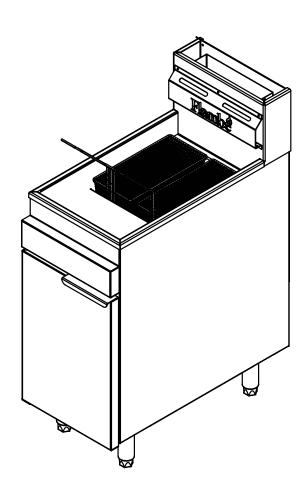
20 LITERS FROM STATEMENT OF THE PROPERTY OF TH

STAINLESS STEEL FRYER

ID DESCRIPTION

EFREF2X20 STAINLESS STEEL FRYER, 3 BURNERS, 35,000 BTU PER BURNER, 20LTS, 2 CHAINS

- Factory configured with LP gas.
- 105,000 Total BTU's
- 20 liter tub capacity
- Stainless Steel Construction
- 3 removable cast iron burners.
- Oil drain tube with extension.
- Safety thermostat at 450 °F





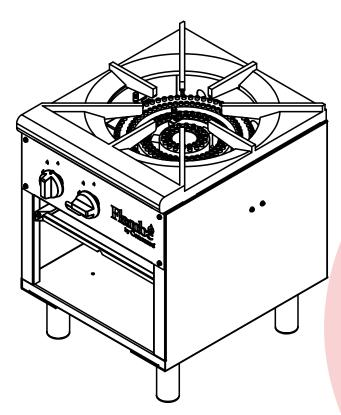
2 BURNER STOVE

STAINLESS STEEL STOVE

ID DESCRIPTION

EESTF2X18 STAINLESS STEEL STOVE 2 BURNERS 18" 45,000 BTU PER BURNER

- Factory configured with LP gas
- 90,000 total BTU's
- Stainless Steel Construction
- High capacity concentric burners made of cast iron, removable.
- Removable grill made of Cast Iron.
- Independent pilots for each burner
- Tray for grease and waste.
- Adjustable height leveling feet up to 8"F





STOVE

- 6 Solid octagonal burners in cast iron, each with 24,000 BTU/h.
- 3 Upper grates in cast iron mounted on the structure.
- 6 Individual pilots.
- 1 Thermostat with integrated safety valve, range from 212 to 572°F.
- 1 Tubular burner of 26,000 BTU/h.
- 1 Solid door with perimeter seal for airtight closure.
- 4 adjustable legs.
- Total external dimensions, without packaging: width: 34 $^{41}/_{64}$ " (88cm), depth: 31 $^{57}/_{64}$ " (81cm), height: 41 $^{47}/_{64}$ " to 42 $^{29}/_{32}$ " (106 109cm).



